Faraday Discussions

Cite this: DOI: 10.1039/d4fd00005f



PAPER

View Article Online

To form or not to form a reaction complex: exploring ion—molecule reactions between C_3H_4 isomers and Xe^+ and O_2^+

C. Zagorec-Marks, (10 *ab G. S. Kocheril, (10 ab O. A. Krohn, (10 ab T. Kieft, (10 ab A. Karpinska, (10 abc T. P. Softleydand H. J. Lewandowski (10 ab

Received 8th January 2024, Accepted 23rd January 2024

DOI: 10.1039/d4fd00005f

Ion-molecule reactions are an essential contributor to the chemistry of a diverse range of environments. While a great deal of work has been done to understand the fundamental mechanisms driving these reactions, there is still much more to discover. Here, we expand upon prior studies on ion-molecule reactions involving two isomers of C_3H_4 , allene $(H_2C_3H_2)$ and propyne (H_3C_3H) . Specifically, we probe the previously observed isomeric dependent reactivity of these molecules by reacting them with two ions with nearly identical ionization potentials, Xe^+ and O_2^+ . Our goal is to determine if the isomerdependent reaction mechanisms previously observed are universal for C_3H_4 or if they depend on the ion character as well. Through the combination of experimental measurements and theoretical calculations, we found that both isomeric structure and identity of the ion contribute to the propensity of a reaction complex forming or for only long-range charge transfer to occur.

1 Introduction

Cold ion-molecule reactions provide a unique view of the interactions found in many diverse chemical environments, such as the Earth's upper atmosphere and interstellar gas clouds. The long-range interaction between the charged ion and the neutral molecule results in large scattering cross-sections for inelastic or reactive processes.¹ This makes ion-molecule reactions relevant to a variety of environments, creating significant interest in predicting their fundamental behavior.² At the single molecule level, the outcomes or products of these ion-molecule reactions are thought to be determined by two primary mechanisms,

^aDepartment of Physics, University of Colorado, Boulder, CO 80309, USA. E-mail: chase.zagorec-marks@colorado.edu

^bJILA, National Institute of Standards and Technology and the University of Colorado, Boulder, CO 80309, USA

Department of Chemistry and Applied Life Sciences, ETH Zürich, 8093 Zürich, Switzerland

^dSchool of Chemistry, University of Birmingham, Edgbaston, B15 2TT, UK

direct charge transfer and complex formation.³ As the name suggests, direct charge transfer largely results in a simple transfer of an electron between an ion and molecule, while complex formation results in the reactants forming an intermediate that has a sufficiently long lifetime for equilibration of vibrational energy in the complex, often resulting in the formation of new chemical bonds.³ While complex formation is often attributed to the observation of distinct product distributions,⁴⁻⁷ it is still unclear whether the formation of a complex occurs consistently for reactions of the same neutral with different ions or if the identity of the ion also plays a role. Cold ion techniques, used in conjunction with reactant-ion purification and product time-of-flight analysis, have enabled significant progress towards addressing these questions for reactions with an increasing degree of complexity.

Previously, our lab studied the relatively complex reaction between acetylene ions, $C_2H_2^+$, and two structural isomers of C_3H_4 , allene $(H_2C_3H_2)$ and propyne (H_3C_3H) , and found that product formation is determined by the isomeric structure of the neutral.^{8,9} Specifically, c- $C_3H_3^+$ is the sole observed product in the reaction with allene, whereas in the reaction with propyne, c- $C_3H_3^+$, $C_3H_4^+$, and $C_5H_5^+$ are all observed in appreciable amounts originating from complex formation/dissociation. For the allene reaction with $C_2H_2^+$, it was found that, following charge exchange, the C_2H_2 was inhibited from forming a reaction complex with the allene cation, likely due to energy localization on the cation that originated from a Jahn–Teller distortion of the allene upon ionization. In contrast, propyne had no structural changes upon ionization, thereby allowing for C_2H_2 to approach and form a complex. This was an interesting finding as it showed that the isomeric structure was in fact the dominant influence on the formation of the reaction complex for a set of reactions on the same global potential energy surface.

Herein, we report an investigation where we extend these studies on reactions with C₃H₄ isomers to simpler non-hydrocarbon ions as the reaction partners to see if the same isomer dependent product distributions are observed for both neutral isomers. O2 and Xe were chosen due to their similar ionization potentials, 12.0697 and 12.12987 eV respectively, and are expected to behave similarly in terms of energetics. 10,11 However, they are expected to follow different reaction mechanisms. While it has been suggested that Xe+ can perform charge transfer resulting from complex formation,12,13 it has been shown that Xe+ rarely forms covalently bound reaction complexes, 14-16 so products of Xe+ reactions typically arise from direct charge transfer alone. $^{17-21}$ Reactions with O_2^{+}, on the other hand, have been shown in Selected Ion Flow Tube (SIFT) studies to both react via complex formation and via direct charge transfer. 22,23 Using these two ions in tandem allows us to further explore the mechanisms of reactivity between the C₃H₄ isomers. Surprisingly, we find here that the ion is now the dominant influence on the reaction mechanisms, and no isomer dependent behavior is observed for either system, which is in direct contrast to the previous reactions involving C₂H₂⁺. All Xe⁺ reactions with C₃H₄ isomers undergo exclusively direct charge transfer reactions, whereas O2+ reactions show clear complex formation that leads to different product distributions from those observed in the Xe⁺ reactions.

2 Methods

The experimental setup has been previously described elsewhere, and only a brief description will be given here for clarity. 24 Ca $^+$ ions formed via non-resonant ionization of an effusive Ca beam using the third harmonic of a Nd:YAG laser were loaded into a linear Paul trap. The Ca $^+$ ions were then laser cooled to secular temperatures of <1 K using the frequency doubled and fundamental outputs of two Ti-Sapphire lasers (\sim 4 mW at 397 nm and \sim 20 mW at 866 nm). The resultant Coulomb crystal (comprised typically of \sim 1000 ions) was used for sympathetically cooling co-trapped reactant ions. Fluorescence emitted by the Ca $^+$ Coulomb crystal was imaged by an electron multiplying charge-coupled device (EMCCD) camera to qualitatively observe reactions. Reactions were quantitatively monitored via time-of-flight mass spectrometry by observing a reduction in reactant ion peaks and correlated growth of product ion peaks. Neutral products were not detected.

2.1 Reactant ion loading

After the Ca⁺ Coulomb crystal had formed, Xe was introduced into the chamber via a pulsed, skimmed supersonic expansion of Xe (2%) in a buffer gas of \sim 1030 Torr He. Xe⁺ ions were formed in the center of the trap via a 2+1 resonance enhanced multi-photon ionization (REMPI) scheme using a focused beam from a pulsed dye laser at 249.6 nm (2 mJ per pulse) overlapped spatio-temporally with the Xe atomic beam.²⁵ It was expected that approximately 22% of the Xe⁺ ions were formed in the excited $^2P_{1/2}$ state using this scheme. However, this excited state has a lifetime of \sim 49 ms, and the Xe⁺ ions were held in the trap for 60 seconds prior to introduction of neutrals to ensure that all the Xe⁺ ions were maximally cooled before reacting; therefore, none of the reacting Xe⁺ ions were in the excited state.²⁶

 O_2 was also introduced into the chamber via a pulsed, skimmed supersonic expansion of O_2 (12%) in a buffer gas of \sim 1030 Torr He prior to the formation of the Ca^+ Coulomb crystal. O_2^+ ions were formed in the center of the trap via a 2+1 REMPI scheme using a focused 287.5 nm beam overlapped spatio-temporally with the molecular beam. 27 All O_2^+ ions were believed to have been formed in the ground electronic state, $X^2\Pi_g$, and are efficiently cooled by Ca^+ , thereby allowing for the reaction to commence once the Coulomb crystal had fully formed.

2.2 Reacting with neutrals

Reactions were initiated by admitting either neutral allene $(H_2C_3H_2)$ or propyne (H_3C_3H) (14–16% in $N_2)$ into the chamber via a pulsed-leak valve to a fixed chamber pressure (with partial pressures at 300 K of 0.7– 2.5×10^{-10} Torr and 4×10^{-10} Torr for O_2^+ and Xe^+ reactions, respectively) for fixed periods of time. Pressures were measured using a Bayard–Alpert hot cathode ion gauge in the same chamber as the ion trap. Typical pressures in the chamber prior to admittance of gas were 1.5×10^{-9} Torr. Because Bayard–Alpert hot cathode ion gauges have reduced accuracy below 10^{-8} Torr, absolute reaction rates have considerable uncertainty. As such, we report only products and branching ratios for the reactions measured here.

To determine the branching ratios for a reaction, we measured a reaction curve by varying the length of time the neutral gas was admitted into the chamber. The opening of the pulsed leak valve corresponded to the zero-time point. At each reaction time point, the contents of the trap were ejected into a time-of-flight mass spectrometer (TOF-MS), and a new Coulomb crystal was formed for the next measurement. The contents of the trap at each time point were measured at least 10 times, and the mean and standard error of these measurements were then plotted as a function of time to produce a reaction curve. The reaction curve was fit according to a reaction model representative of the reaction being studied. These reaction models assume that ion numbers within the trap are conserved throughout the course of a reaction.

To verify that no ions were lost from the trap during the reaction, the total ion number was determined for each time step. For the O_2^+ reactions, the total ion number remained constant during a reaction. However, the case was more complicated for Xe⁺. We found that not all of the trapped Xe⁺ ions were detected on our micro-channel plate (MCP) detector. (When analyzing the Xe⁺ data, all isotopes of Xe+ were summed together and reported as just the total number of Xe⁺ ions.) This underestimate of the number of Xe⁺ ions is because they have a much larger mass than Ca⁺, which results in inefficient sympathetic cooling and a weaker trapping potential. These two factors combine to decrease the efficiency of detecting Xe⁺ by our TOF-MS, as compared to all other ions present in these reactions. Further, simulations of the Xe⁺ ions' extraction trajectories suggested that a fair number of these ions collided with the trap rods or grounded plate at the entrance of the TOF-MS flight tube and were thus not detected. Heavy ions have previously been observed to be more difficult to detect. 31 While we estimate the detection efficiency of Xe⁺ ions to be 50% less than lighter mass ions, none of the reaction analysis conducted relied on the measured Xe⁺ numbers and was determined solely on product ion numbers, which, being more similar in mass to Ca⁺, are cooled more efficiently and detected with the same efficiency.

2.3 Theoretical

Possible global potential energy surfaces for Xe^+ and $\mathrm{O_2}^+$ reactions were determined via quantum chemical calculations performed using Gaussian 16 at the unrestricted ω b97xd/aug-cc-pvtz level of theory. Each surface was computed starting with the reactants at infinite separation, with stationary points along the surface identified until the system reached the final observed product. Scans over bond lengths, angles, and dihedrals were used for identifying minima and potential transition states. These potential maxima were explored using optimization and frequency calculations. Transition states were identified by the presence of a vibrational mode with an imaginary frequency and through use of intrinsic reaction coordinate calculations. An effective core potential (ECP) was included for calculations directly involving Xe and Xe+ to account for relativistic effects. Only barrierless pathways were considered because of the energetic constraints imposed by the low temperatures of the reactions.

3 Results

3.1 Xe⁺ with C₃H₄ isomers

A typical TOF-MS trace for the Xe^+ reactions is shown in Fig. 1. Reaction progress was monitored by the growth of the 39 m/z signal (c-C₃H₃⁺) and decay of the

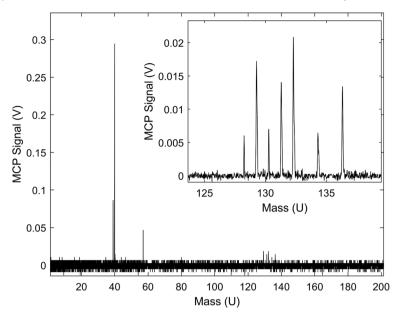


Fig. 1 Typical TOF-MS trace observed from the reaction of Xe^+ with C_3H_4 . Primary plot displays the trace's full signal intensity. Peaks observed in the primary plot, from left to right, correspond to $39\ m/z\ (c-C_3H_3^+,\ product)$, $40\ m/z\ (Ca^+)$, $57\ m/z\ (CaOH^+)$, $128-136\ m/z\ (Xe^+)$. Inset displays the Xe^+ signals when viewed with greater voltage resolution.

various Xe⁺ isotope signals, 128–136 m/z. As seen in the inset of the figure, the mass resolution of the experimental setup was sufficient to resolve the seven most abundant isotopes of Xe. Secondary product growth was observed by the delayed growth of peaks at 77 and 79 m/z ($C_6H_5^+$ and $C_6H_7^+$). The signals for these secondary products are not shown in the figure for clarity. The peak observed at 57 m/z corresponded to CaOH⁺, which was formed by a side reaction of Ca⁺ and trace H_2O left in the vacuum chamber. This reaction was accounted for by adding the number of ions observed in the 57 m/z channel to the 40 m/z (Ca⁺, $C_3H_4^+$, and C_2O^+) channel during the analysis.

3.1.1 $\text{Xe}^+ + \text{H}_2\text{C}_3\text{H}_2$ (allene). The reaction curve for the reaction between Xe^+ and allene $(\text{H}_2\text{C}_3\text{H}_2)$ is shown in Fig. 2. In this reaction, the dominant pathway produced 39 m/z ions. This production was observed by the decay of the reactant Xe^+ ion signal and simultaneous growth of the 39 m/z signal. The 39 m/z signal did not decrease when extending the reaction time an additional 60 seconds, indicating that, once formed, the 39 m/z product was nonreactive. This product was identified as $\text{c-C}_3\text{H}_3^+$ based on its charge-to-mass ratio and lack of further reactivity. In addition to the $\text{c-C}_3\text{H}_3^+$ product, there was indication of a small number of ions with 40 m/z being formed and further reacting with another allene molecule to form secondary products at 77 and 79 m/z; however, this constitutes \sim 4% of the total products of the reaction. The 40 m/z product was likely C_3H_4^+ based on its charge-to-mass ratio and previous studies showing that C_3H_4^+ reacts with allene to form larger hydrocarbons, such as the C_6H_5^+ and C_6H_7^+ , which we observed here.

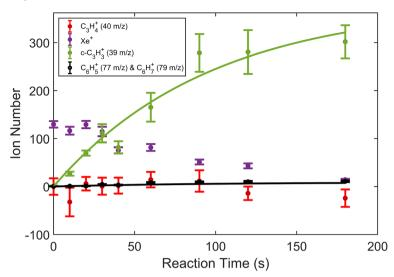


Fig. 2 Product growth in reaction of Xe⁺ with allene ($H_2C_3H_2$) as a function of time. Data points correspond to mean and standard error of 11 measurements. Time was measured from the opening of the pulsed leak valve and subsequent inlet of allene into the chamber. Ion counts corresponding to 40 m/z were adjusted by subtracting the initial number of Ca⁺ ions for clarity. Note that the parasitic reaction of Ca⁺ + $H_2O \rightarrow CaOH^+ + OH$ was accounted for by adding ions observed in the 57 m/z channel back to the 40 m/z channel. Additionally, lines plotted correspond to fits produced from eqn (1) and (2).

To extract branching ratios from these data, they were fit assuming pseudofirst order kinetics with allene in excess. Because the detection efficiency of Xe⁺ was lower than for the other ions in the trap, the growth of products were fit independently of the Xe⁺ data using the following reaction model:

$$\frac{\mathrm{d}N_{39}}{\mathrm{d}t} = k_1 \times \left(N_{\text{prod}} - N_{39} - N_{77,79}\right) \tag{1}$$

$$\frac{dN_{77,79}}{dt} = k_2 \times \left(N_{\text{prod}} - N_{39} - N_{77,79} \right)$$
 (2)

where N_{39} and $N_{77,79}$ correspond to the number of primary product (39 m/z) and secondary product (77 and 79 m/z) ions, respectively. $N_{\rm prod}$ corresponds to the number of product ions present at the end of the reaction, and was treated as a fit parameter. The fitting coefficients, k_1 and k_2 , represent rate constants. This model assumes that no lighter ions were lost from the trap and that we detected all products.

3.1.2 $Xe^+ + H_3C_3H$ (propyne). The reaction curve for the reaction between Xe^+ and propyne (H_3C_3H) is shown in Fig. 3. This reaction was nearly identical to that of Xe^+ with allene ($H_2C_3H_2$). Once again, the dominant pathway produced $c^ C_3H_3^+$. This production was concurrent with the decay of the Xe^+ signal. There was also indication of a small number of $C_3H_4^+$ ions produced, which react with an additional propyne to form the secondary products of $C_6H_5^+$ and $C_6H_7^+$; however, this also constitutes only $\sim 4\%$ of the total products. The fits to these data were determined from the same model used in the reaction of Xe^+ with allene and with the same assumptions.

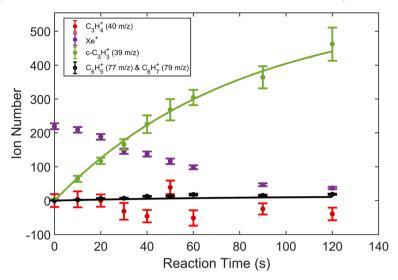


Fig. 3 Product growth in reaction of Xe^+ with propyne (H_3C_3H) as a function of time. Data points correspond to mean and standard error of 12 measurements. Time was measured from the opening of the pulsed leak valve and subsequent inlet of propyne into the chamber. Ion counts corresponding to 40 m/z were adjusted by subtracting the initial number of Ca^+ ions for clarity. Note that the parasitic reaction of $Ca^+ + H_2O \rightarrow CaOH^+ + OH$ was accounted for by adding ions observed in the 57 m/z channel back to the 40 m/z channel. Additionally, lines plotted correspond to fits produced from eqn (1) and (2).

3.2 O2 with C3H4 isomers

In addition to reactions of Xe^+ with two isomers of C_3H_4 , we also studied reactions of these two with O_2^+ ions. In these reactions, we measured both the growth of the 39 m/z signal and decay of the O_2^+ signal at 32 m/z. In addition to these channels, secondary product growth was observed by the delayed growth of peaks at 77 and 79 m/z. In contrast to the Xe^+ reactions, all reactant and product ions were detected with the same efficiency. This detection efficiency was determined by comparing the total number of ions present in the trap across all time points of the reaction and confirming that the number of charges was conserved. With the knowledge that no ions were lost over the course of the reaction, it was possible to determine the number of 40 m/z product ions obfuscated by the large Ca^+ signal. Specifically, the number of 40 m/z product ions can be calculated by:

$$N_{40,\text{prod}}(t) = O_2^+(t=0) - (O_2^+(t) + N_{39}(t) + N_{77,79}(t))$$
(3)

where N_{39} and $N_{77,79}$ are the number of product ions at 39, 77, and 79 m/z at time, t. This method of determining the number of 40 m/z products relies on two assumptions, conservation of charge and consistent O_2^+ loading from shottoshot. These assumptions were checked and verified by comparing total ion numbers and total reactant/product ion numbers across the reaction profile.

3.2.1 O_2^+ + $H_2C_3H_2$. The reaction curve for the reaction between O_2^+ and allene $H_2C_3H_2$ is shown in Fig. 4. Similarly to the Xe^+ reactions, there was a dominant 39 m/z product pathway (\sim 73% of products); however, in this

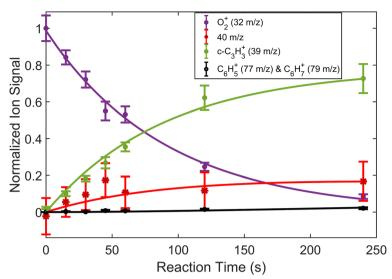


Fig. 4 Fraction of reactant and product ions in the reaction of ${\rm O_2}^+$ with ${\rm H_2C_3H_2}$ as a function of time. Circular data points correspond to mean and standard error of 14 measurements. Asterisk data points correspond to calculated mean and standard error of 40 m/z products using eqn (3). All data points have been normalized to the initial number of ${\rm O_2}^+$ ions (\sim 180 ions). Time was measured from the opening of the pulsed leak valve and subsequent inlet of allene into the chamber. Plotted lines correspond to calculated fits for the products and reactants using eqn (4)–(6).

reaction, there was also a clear $40 \, m/z$ channel ($\sim 17\%$ of products) that was absent in the Xe⁺ reactions. The growth of both the 39 and $40 \, m/z$ channels was concurrent with the decay of the ${\rm O_2}^+$ signal, suggesting that both were primary products in this reaction. Once again, the 39 m/z product showed no signs of further reacting into another channel. In addition, there was indication that some $40 \, m/z$ product ions had reacted with another allene molecule to form secondary products. However, some of the $40 \, m/z$ product ions did not react further. Based on the charge-to-mass ratios and presence/absence of further reactivity, we assigned some of the products as ${\rm c-C_3H_3}^+$ ($39 \, m/z$), ${\rm C_3H_4}^+$ ($40 \, m/z$), ${\rm C_6H_5}^+$ ($77 \, m/z$), and ${\rm C_6H_7}^+$ ($79 \, m/z$). However, the apparent stability of at least some of the $40 \, m/z$ product ions suggests that not all the products in this channel were ${\rm C_3H_4}^+$ and may possibly include other products, such as ${\rm C_2O^+}$.

The reaction data were fit assuming pseudo-first order kinetics with allene in excess and the following reaction model:

$$\frac{dO_2^+}{dt} = -(k_3 + k_4) \times O_2^+(t)$$
 (4)

$$\frac{\mathrm{d}N_{39}}{\mathrm{d}t} = k_3 \times \mathrm{O_2}^+(t) \tag{5}$$

$$\frac{\mathrm{d}N_{77,79}}{\mathrm{d}t} = k_5 \times (\mathrm{O_2}^+(t=0) - \mathrm{O_2}^+(t) - N_{39} - N_{77,79}) \tag{6}$$

where the fitting coefficients, k_3 and k_5 , represent rate constants, and k_4 represents the rate for an additional pathway that O_2^+ can react into to form 40 m/z.

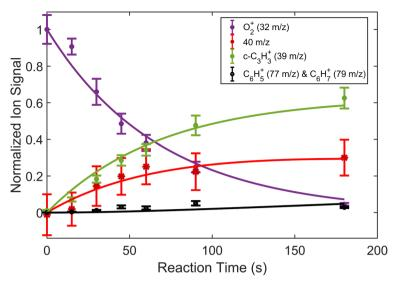


Fig. 5 Fraction of reactant and product ions in the reaction of O_2^+ with H_3C_3H as a function of time. Circular data points correspond to mean and standard error of 13 measurements. Asterisk data points correspond to calculated mean and standard error of 40 m/z products using eqn (3). All data points have been normalized to the initial number of O_2^+ ions (~190 ions). Time was measured from the opening of the pulsed leak valve and subsequent inlet of propyne into the chamber. Plotted lines correspond to calculated fits for the reactants and products using eqn (4)–(6).

3.2.2 O_2^+ + H_3C_3H . The reaction curve for the reaction between O_2^+ and propyne (H_3C_3H) is shown in Fig. 5, where the lines represent a fit to the data using the same model as O_2^+ with allene ($H_2C_3H_2$). This reaction was similar to that of O_2^+ with allene. Once again, the dominant pathway produced c- $C_3H_3^+$ (\sim 62% of products), which does not go on to react again. Further, there was a pathway that yields a 40 m/z primary product (\sim 30% of products) that also appears to be mostly nonreactive. It is clear that some of the 40 m/z ions are $C_3H_4^+$, as \sim 3% of the observed products were found as the secondary products, $C_6H_5^+$ and $C_6H_7^+$. However, the identity of the nonreactive 40 m/z products is less clear, but may include other products, such as $C_2O_1^+$.

4 Discussion

Our overall goal for this study was to determine if isomer-specific reactivity previously observed with two isomers of C_3H_4 , allene $(H_2C_3H_2)$ and propyne (H_3C_3H) , was a universal trait for ion-molecule reactions involving these molecules, or if the ion character plays an important role for complex formation as well. To explore this question, we studied reactions of allene and propyne with two ions, Xe^+ and O_2^+ , chosen because the energy available to the reaction is nearly identical in the two cases due to the very similar ionization potentials of Xe and O_2 .

The results of the reactions with Xe^+ and O_2^+ clearly show distinct product distributions, demonstrating that the ionic reactant can be at least partially

responsible for differences in branching ratios. In the following, we investigate how these distinct product distributions provide evidence for these reactions progressing *via* direct charge transfer or *via* complex formation.

4.1 Charge transfer driven reactions with Xe⁺

For the Xe^+ reactions with both C_3H_4 isomers studied here, $c-C_3H_3^+$ is the prevailing product. This result is similar to the case of acetylene $(C_2H_2^+)$ with allene $(H_2C_3H_2)$, which was shown to progress via direct charge transfer. The dominance of the $c-C_3H_3^+$ product for both Xe^+ reactions strongly suggests that these reactions proceed along the same reaction pathway regardless of isomer and theoretical calculations validated this conclusion.

In the Xe^+ reactions, there are two possibilities for how $c-C_3H_3^+$ could be formed as a product, hydride abstraction by Xe^+ to form XeH or C–H bond dissociation of $C_3H_4^+$. The former relies on the formation of a complex between the Xe^+ and $C_3H_4^-$, but the latter does not as $C_3H_4^+$ can be formed *via* direct charge transfer. While Xe^+ has been shown to occasionally, but rarely, form reaction complexes, the lack of any XeH^+ ions detected in our experiments suggests that complex formation is very unlikely. ¹⁴⁻¹⁶ Further, it was determined *via* quantum chemical calculations that the formation of XeH and $C_3H_3^+$ is highly endothermic (>2 eV), making these products impossible to form in the current experimental system. Calculations were also conducted to determine if complex formation is energetically accessible, but all attempts led to endothermic pathways inaccessible for this experiment. Therefore, we find neither experimental nor theoretical support for complex formation in the reaction of $Xe^+ + C_3H_4$.

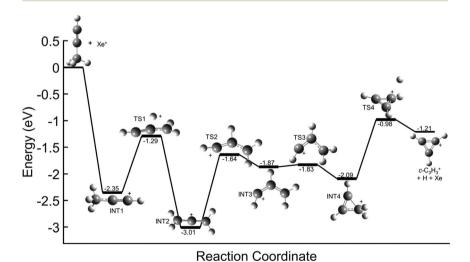


Fig. 6 Global potential energy surface of the reaction between Xe^+ and propyne (H_3C_3H) calculated at the ωb97x/aug-cc-pvtz level. All energies are shown relative to reactant energy at infinite separation, with INT1 corresponding to the first stationary point following charge transfer. Note that the allene ($H_2C_3H_2$) cation is identified as INT2, and the PES for allene with Xe^+ is identical to that shown here with energies being shifted to higher energies by 5 meV.

In contrast, direct charge transfer and resultant dissociation of a hydrogen from C₃H₄⁺ is well supported. This can be seen in the potential energy surfaces (PESs) for the reaction of Xe⁺ with each C₃H₄ isomer shown in Fig. 6. These surfaces begin with a highly exothermic charge transfer, with exothermicities of 2.35 eV and 2.96 eV for propyne (H₃C₃H) and allene (H₂C₃H₂) respectively. Because of the ultrahigh vacuum environment of the system, this energy is not quenched by collisions with other ions or neutral molecules. Instead, the ion retains a significant portion of this energy in its rovibrational modes, and the ion rapidly progresses along the PES. In both reactions, the C₃H₄⁺ can inter-convert between the allene cation (identified as INT2 in Fig. 6), propyne cation, and INT4 until transitioning to TS4, where the molecule dissociates yielding a hydrogen atom and ultimately goes on to form c-C₃H₃⁺. These PESs demonstrate a barrierless pathway that leads to the production of c-C₃H₃⁺ without the formation of a complex between the Xe⁺ and C₃H₄ isomers. Further, these PESs are nearly identical to that for the reaction of acetylene $(C_2H_2^+)$ with allene, which was determined to progress solely through direct charge transfer.8,9 Therefore, this reveals that in the Xe⁺ reactions direct charge transfer can ultimately lead to formation of c-C₃H₃⁺ regardless of isomer.

4.2 Evidence of complex formation with O₂⁺

Comparisons between the products in the O_2^+ and Xe^+ reactions reveal that complex formation plays a role in the reaction mechanism for O_2^+ . For example, in the reactions of O_2^+ with both C_3H_4 isomers studied here, c- $C_3H_3^+$ is produced to a lesser extent than in the Xe^+ reactions (\sim 60–75% of total products for O_2^+ , *versus* >95% for Xe^+). Further, in contrast to the Xe^+ reactions, there is also noticeable growth in the $40 \, m/z$ channel for both O_2^+ reactions. Specifically, in the

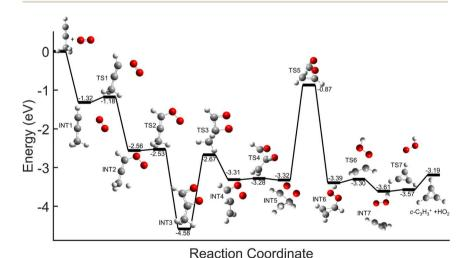


Fig. 7 Global potential energy surface of complex formation leading to $c-C_3H_3^+$ production for O_2^+ with propyne (H_3C_3H) calculated at the ω b97x/aug-cc-pvtz level. All energies are displayed relative to reactant energy at infinite separation. Note that states INT1-INT4 are identical to those shown in Fig. 8. These surfaces have been separated for

 O_2^+ reactions, 40 m/z products are present in branching ratios of ~17% (allene) and ~30% (propyne) compared to the branching ratios observed in the Xe⁺ reactions of <5%. This discrepancy between the O_2^+ and Xe⁺ reactions suggests that direct charge transfer is not the sole mechanism present in the O_2^+ reactions. Additionally, the presence of multiple products is similar to the reaction of $C_2H_2^+$ with propyne (H_3C_3H), which progressed via complex formation. Therefore, these results suggest that O_2^+ forms a complex with each C_3H_4 isomer, and this complex formation aids in the production of the 40 m/z products, $C_3H_4^+$ and C_2O^+ .

The conclusion that both isomers of C₃H₄ form a complex with O₂⁺ is strengthened through calculation of PESs. Plausible PESs by which complex formation can lead to formation of C₃H₄⁺ and c-C₃H₃⁺ in the reaction with propyne (H₃C₃H) are shown separately in Fig. 7 and 8 for clarity. The propyne with O₂⁺ surfaces for C₃H₄⁺ and c-C₃H₃⁺ production both begin with barrierless, exothermic (~1.32 eV) complex formation, and follow similar trajectories for the attachment of both oxygen atoms onto the complex. The two surfaces ultimately separate at INT4 at which point the complex can lead to production of $C_3H_4^+$ or c-C₃H₃⁺. In the production of C₃H₄⁺, the majority of intermediate states are relatively similar in energy allowing for rapid inter-conversion and sampling of states. Further, C₃H₄ can be produced in two separate isomers depending on when and how the O_2 detaches from the complex. Specifically, $C_3H_4^+$ can be produced either in the H₂C₃H₂⁺ isomer if the O₂ detaches at TS6, or it can be produced in the H₃C₃H⁺ isomer if the complex regresses at TS1 and detaches O₂. In contrast to this, the surface for production of c-C₃H₃⁺ has a relatively high-energy transition state (TS5, 0.87 eV exothermic compared to reactants) necessary for transferring the hydrogen to the attached O₂. c-C₃H₃⁺ production is finalized upon dissociation of HO₂ from the complex. Surfaces for allene (H₂C₃H₂) were calculated, but were not included here because of their similarity with the surfaces for propyne.

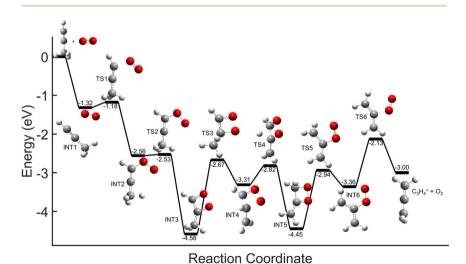


Fig. 8 Global potential energy surface of complex formation leading to $C_3H_4^+$ production for O_2^+ with propyne (H_3C_3H) calculated at the ω b97x/aug-cc-pvtz level. All energies are displayed relative to reactant energy. Note that states INT1–INT4 are identical to those shown in Fig. 7. These surfaces have been separated for clarity.

The surfaces provided demonstrate a barrierless pathway for the production of both $c-C_3H_3^+$ and $C_3H_4^+$ given complex formation.

However, not all of the 40 m/z products observed in the ${\rm O_2}^+$ reactions can be accounted for by ${\rm C_3H_4}^+$. This is because it is known that ${\rm C_3H_4}^+$ reacts with ${\rm C_3H_4}$ to form larger hydrocarbons, and many of the 40 m/z products observed here appear to be stable. While other molecules exist with a charge-to-mass ratio of 40 m/z, ${\rm C_2O}^+$ is one of the most likely products. For example, ${\rm C_2O}^+$ has a simple combination of atoms involved in the reaction that seem plausible given complex formation. Further, calculations find that production of ${\rm C_2O}^+$ and its co-product, ${\rm CH_3OH}$, is exothermic (\sim 2.9 eV). Finding a plausible PES for production of ${\rm C_2O}^+$ via isotopic substitution will be the subject of a future study.

5 Conclusions

The reactions of Xe⁺ and O₂⁺ with two isomers of C₃H₄ demonstrate that the identity of the ion, not just the charge-transfer energetics or the isomer structure, contributes to the reaction pathway. Xe⁺ reactions proceed solely via direct charge transfer reactions, principally forming c-C₃H₃⁺, which is unsurprising. However, O2+ forms complexes with both isomers resulting in a more diverse product distribution, including c-C₃H₃⁺, C₃H₄⁺, and possibly C₂O⁺. Combining these results with our previous work on reactions between acetylene ions (C₂H₂⁺) and C_3H_4 isomers, we find that Xe^+ and O_2^+ behave as the two extremes cases where the mechanism is driven by the ion identity, whereas the acetylene cation behaves in a manner whereby the neutral isomer determines the mechanism. While Xe⁺ solely performs direct charge transfer and ${\rm O_2}^+$ undergoes complex formation with both C₃H₄ isomers, acetylene performs direct charge transfer with one isomer, allene, and complex formation with the other, propyne. The ability to demonstrate a reaction mechanism that is dependent on the ion identity, independent of the ionization potential of the ion, can be uniquely demonstrated in this pair of reactions. These findings suggest that in the case of the two isomers of C3H4 studied here, either the identity of the ion, or the structure of the neutral can contribute to the propensity of a reaction complex forming or direct charge transfer occurring. Further studies will be required to better understand how each component independently influences this propensity and their relative importance in doing so.

Conflicts of interest

There are no conflicts to declare.

Acknowledgements

This work was supported by the National Science Foundation (PHY-1734006, CHE-1900294) and the Air Force Office of Scientific Research (FA9550-16-1-0117). TPS is grateful to the Leverhulme Trust and JILA Visiting Fellow program for supporting his contributions to this work.

Notes and references

- 1 J. Meyer and R. Wester, Annu. Rev. Phys. Chem., 2017, 68, 333-353.
- 2 B. H. Mahan, Acc. Chem. Res., 1968, 1, 217-224.
- 3 I. Prigogine and S. A. Rice, *Advances in chemical physics*, John Wiley & Sons, 2009, vol. 250.
- 4 J. A. Luine and G. H. Dunn, Astrophys. J., 1985, 299, L67-L70.
- 5 H. Guo, Int. Rev. Phys. Chem., 2012, 31, 1-68.
- 6 J. Troe, J. Chem. Soc., Faraday Trans., 1994, 90, 2303-2317.
- 7 J. Troe, Chem. Rev., 2003, 103, 4565-4576.
- 8 J. Greenberg, P. Schmid, J. H. Thorpe, T. L. Nguyen, K. J. Catani, O. A. Krohn, M. I. Miller, J. F. Stanton and H. J. Lewandowski, *J. Chem. Phys.*, 2021, **154**, 124310.
- 9 P. C. Schmid, J. Greenberg, T. L. Nguyen, J. H. Thorpe, K. J. Catani, O. A. Krohn, M. I. Miller, J. F. Stanton and H. J. Lewandowski, *Phys. Chem. Chem. Phys.*, 2020, 22, 20303–20310.
- 10 R. G. Tonkyn, J. W. Winniczek and M. G. White, Chem. Phys. Lett., 1989, 164, 137–142.
- 11 D. R. Lide, Ionization potentials of atoms and atomic ions, in *Handbook of Chemistry and Physics*, Taylor & Francis, 1992.
- 12 L. S. Petralia, A. Tsikritea, J. Loreau, T. P. Softley and B. R. Heazlewood, *Nat. Commun.*, 2020, **11**, 3235–3246.
- 13 A. Tsikritea, K. Park, P. Bertier, J. Loreau, T. P. Softley and B. R. Heazlewood, *Chem. Sci.*, 2021, **12**, 10005–10013.
- 14 P. Armentrout, D. Berman and J. Beauchamp, *Chem. Phys. Lett.*, 1978, **53**, 255–259.
- 15 A. B. Raksit and D. K. Bohme, Can. J. Chem., 1984, 62, 2123-2126.
- 16 P. Španěl, M. Tichy and D. Smith, Int. J. Mass Spectrom. Ion Processes, 1993, 129, 155–162.
- 17 K. Giles, N. G. Adams and D. Smith, *J. Phys. B: At., Mol. Opt. Phys.*, 1989, 22, 873–883.
- 18 N. G. Adams, D. Smith and E. Alge, *J. Phys. B: At. Mol. Phys.*, 1980, **13**, 3235–3246.
- 19 M. Chau and M. T. Bowers, Chem. Phys. Lett., 1976, 44, 490-494.
- 20 R. Derai, G. Mauclaire and R. Marx, Chem. Phys. Lett., 1982, 86, 275–280.
- 21 S. A. Ard, A. A. Viggiano, B. C. Sweeny, B. Long and N. S. Shuman, *Nat. Commun.*, 2022, 13, 3310.
- 22 V. G. Anicich, An index of the literature for bimolecular gas phase cation-molecule reaction kinetics, JPL-Publ-03-19, JPL, 2003.
- 23 P. F. Wilson, C. G. Freeman and M. J. McEwan, *Int. J. Mass Spectrom.*, 2003, 229, 143–149.
- 24 P. C. Schmid, J. Greenberg, M. I. Miller, K. Loeffler and H. J. Lewandowski, *Rev. Sci. Instrum.*, 2017, **88**, 123107.
- 25 S. J. Bajic, R. N. Compton, X. Tang and P. Lambropoulos, *Phys. Rev. A*, 1991, 44, 2102–2112.
- 26 S. Jullien, J. Lemaire, S. Fenistein, M. Heninger, G. Mauclaire and R. Marx, Chem. Phys. Lett., 1993, 212, 340–346.
- 27 Y. Wu, Z. Zhang and S. F. Adams, Chem. Phys. Lett., 2011, 513, 191-194.

- 28 P. C. Schmid, J. Greenberg, M. I. Miller, T. L. Nguyen, J. F. Stanton and H. J. Lewandowski, *Mol. Phys.*, 2019, **117**, 3036–3042.
- 29 C. Q. Jiao, D. R. Ranatunga, W. E. Vaughn and B. S. Freiser, *J. Am. Soc. Mass Spectrom.*, 1996, 7, 118–122.
- 30 K. Jousten, CAS-CERN Accelerator School: Vacuum in Accelerators, 2007, 65-86.
- 31 J. A. Diprose, V. Richardson, P. Regan, A. Roberts, S. Burdin, A. Tsikritea, K. Mavrokoridis and B. R. Heazlewood, *Spatial and Temporal Detection of Ions Ejected from Coulomb Crystals*, private communication.
- M. J. Frisch, G. W. Trucks, H. B. Schlegel, G. E. Scuseria, M. A. Robb, J. R. Cheeseman, G. Scalmani, V. Barone, G. A. Petersson, H. Nakatsuji, X. Li, M. Caricato, A. V. Marenich, J. Bloino, B. G. Janesko, R. Gomperts, B. Mennucci, H. P. Hratchian, J. V. Ortiz, A. F. Izmaylov, J. L. Sonnenberg, D. Williams-Young, F. Ding, F. Lipparini, F. Egidi, J. Goings, B. Peng, A. Petrone, T. Henderson, D. Ranasinghe, V. G. Zakrzewski, J. Gao, N. Rega, G. Zheng, W. Liang, M. Hada, M. Ehara, K. Toyota, R. Fukuda, J. Hasegawa, M. Ishida, T. Nakajima, Y. Honda, O. Kitao, H. Nakai, T. Vreven, K. Throssell, J. A. Montgomery Jr, J. E. Peralta, F. Ogliaro, M. J. Bearpark, J. J. Heyd, E. N. Brothers, K. N. Kudin, V. N. Staroverov, T. A. Keith, R. Kobayashi, J. Normand, K. Raghavachari, A. P. Rendell, J. C. Burant, S. S. Iyengar, J. Tomasi, M. Cossi, J. M. Millam, M. Klene, C. Adamo, R. Cammi, J. W. Ochterski, R. L. Martin, K. Morokuma, O. Farkas, J. B. Foresman and D. J. Fox, Gaussian 16 Revision C.01, Gaussian Inc., Wallingford CT, 2016.
- 33 B. P. Pritchard, D. Altarawy, B. Didier, T. D. Gibson and T. L. Windus, *J. Chem. Inf. Model.*, 2019, **59**, 4814–4820.
- 34 V. G. Anicich, G. A. Blake, J. K. Kim, M. J. McEwan and W. T. Huntress Jr, *J. Phys. Chem.*, 1984, **88**, 4608–4617.