Piecewise Adiabatic Population Transfer in a Molecule via a Wave Packet

Evgeny A. Shapiro,¹ Avi Pe'er,³ Jun Ye,³ and Moshe Shapiro^{1,2,4}

¹Department of Chemistry, The University of British Columbia, Vancouver, V6T 1Z2, Canada

²Department of Physics, The University of British Columbia, Vancouver, V6T 1Z2, Canada

³JILA, National Institute of Standards and Technology and University of Colorado, Boulder, Colorado 80309-0440, USA

⁴Department of Chemical Physics, The Weizmann Institute, Rehovot, 76100, Israel

(Received 26 October 2007; published 7 July 2008)

We propose a class of schemes for robust population transfer between quantum states that utilize trains of coherent pulses, thus forming a generalized adiabatic passage via a wave packet. We study piecewise stimulated Raman adiabatic passage with pulse-to-pulse amplitude variation, and piecewise chirped Raman passage with pulse-to-pulse phase variation, implemented with an optical frequency comb. In the context of production of ultracold ground-state molecules, we show that with almost no knowledge of the excited potential, robust high-efficiency transfer is possible.

DOI: 10.1103/PhysRevLett.101.023601

PACS numbers: 42.50.Hz, 33.80.-b, 82.50.Nd, 82.53.Kp

With the advent of technologies that deal with quantum properties of matter, there is a need for methods of controlling quantum systems that are, on one hand, robust and conceptually simple, and on the other, flexible and applicable far beyond few-level arrangements. To address this need, our goal in this work is to utilize the intuition and control recipes of simple schemes for robust transfer of quantum population based on adiabatic passage (AP), and apply them to many-level quantum systems with complex dynamics. The key components of the method are coherent accumulation of amplitudes by a train of phase coherent optical pulses, and interference of quantum pathways in multistate population transfer.

We test our ideas, simulating dynamics in KRb molecules, which is of special interest because of the prospect for creating deeply bound ultracold polar molecules starting from loosely bound Feshbach states [1,2]. As translationally and vibrationally cold polar molecules are a prerequisite for many applications [3], their robust highyield creation is a forefront goal.

Coherent accumulation has been studied in the context of perturbative control [4] and later on in precision spectroscopy and high resolution quantum control using frequency combs [5]. Its use for *complete* population transfers was studied so far twice. One was the analysis within the 3 level model of piecewise adiabatic passage (PAP) [6]; the other for population transfer through a wave packet with a coherent train of pump-dump pulses [7]. Here, we unite the two as special cases within one general framework, where the combination of adiabatic transfer concepts with a coherent train excitation (optical frequency comb) preserves the robustness of adiabatic transfer, but is applicable to composite quantum states.

The concept of piecewise adiabaticity is elucidated with two main examples. In piecewise stimulated Raman adiabatic passage (STIRAP), robust transfer is achieved through a slow variation of the intensity envelope of the driving pulse trains. In the other, which we term "piecewise chirped Raman passage" (CRP), robustness is obtained by slow variation of the excitation phase. We demonstrate how both examples can be extended to the case of the intermediate state being a wave packet, i.e., a multiplicity of intermediate states. In the spectral domain, the transfer is seen as a constructive interference of several AP pathways [8,9]. Last, we discuss the case of transfer without detailed knowledge of the intermediate dynamics. We show that by scanning the comb parameters of a train of unshaped pulse pairs (repetition rate and intrapair time separation) it is possible to achieve high-efficiency transfer. The intermediate dynamics can then be studied using a two-dimensional mapping of the transfer efficiency as a function of the comb parameters.

A traditional AP transfers population from an initial to a target state by dressing the quantum system in slowly changing fields. If one of the time-dependent field-dressed eigenstates coincides with the initial state at the beginning of the process, and with the target at the end [9-12], a complete and robust transfer is obtained as long as the dressing fields change adiabatically. Accordingly, the prescription of PAP [6] can be summarized as follows: For reference, consider any traditional AP, driven by slowly varying fields. Then, break the reference AP into a set of time intervals τ_n , so short that only a small fraction of population is transferred between the eigenstates during each interval. Within each interval, the driving fields can be replaced by any other field amplitude shape, as long as the integral action of each of the fields over τ_n remains the same. For example, the smooth reference field can be replaced by a train of mutually coherent pulses. Last, vary the interpulse "silent" time of the system's free evolution. Controlling the silent, free evolution durations and the phase of each of the driving fields allows control over the arising Ramsey-type interference picture.

Reference [6] introduced piecewise versions of STIRAP [11,12], which transfers population in a three-level system from state $|1\rangle$ into state $|3\rangle$ via the intermediate $|2\rangle$. In the

key example, the field was given as a train of femtosecond "pump" and "dump" pulse pairs, resonantly coupling the eigenstates $|1\rangle$ and $|2\rangle$ (pump), and the eigenstates $|2\rangle$ and $|3\rangle$ (dump). The pulses—"kicks"—did not overlap in time and the pulse train envelopes were slowly varied to achieve PAP, as shown in Fig. 1(a).

Another conventional AP in a three-level system is CRP [11]. The pump and dump pulses share a similar smooth temporal intensity profile; however, both pulses are frequency chirped, so that their phases are $\phi_{P,D}(t) = \omega_{P,D}t + \alpha_{P,D}^{(\omega)}(t-t_0)^2/2$. Like STIRAP, CRP transfers population from state $|1\rangle$ into $|3\rangle$ in a robust manner; unlike STIRAP, CRP creates transient population in state $|2\rangle$. For the piecewise version, all pulses are exactly on resonance. The effect of chirp is mimicked by varying the carrier phase of each pulse $\phi_{P,D}^{(0)}(n) = \phi_{P,D}(n, t) - \omega_{P,D}t$ quadratically with the pulse number *n*:

$$\phi_{P,D}^{(0)}(n) = \alpha_{P,D}(n - n_0)^2 / 2 \tag{1}$$

as shown in Fig. 1(b). Pulse trains with such a piecewise chirp demonstrated piecewise adiabatic following in a twostate system [13]. Here we observe that the piecewise CRP in a three-level system is robust with respect to the field strengths, the number of pulse pairs, the values and signs of α_P and α_D , and to additional delays between the pump and dump pulse trains.

In both foregoing examples, the details of the single pulse dynamics are not important, only the values of the basis state amplitudes after each τ_n matter. Based on this observation, below we extend the conceptual scheme of PAP, generalizing the eigenstate $|2\rangle$ to a multitude of states, forming a wave packet. This wave packet undergoes complex dynamics between the pairs of pump and dump kicks, but if the pulse repetition time coincides with a revival, the wave packet (almost) returns to its original state by the time the next pair of kicks arrives. The kicks, in turn, become rather complex operations implemented via an interplay of the shaped femtosecond pulses with the intermediate wave packet dynamics. We expect that, as long as the action of the kicks on the basis states $|1\rangle$, $|2\rangle$, and $|3\rangle$ mimics that of the dressing fields in the reference AP coarse-grained over τ_n , the enforced population transfers in both schemes is insensitive to the parameters of the

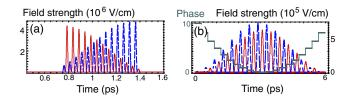
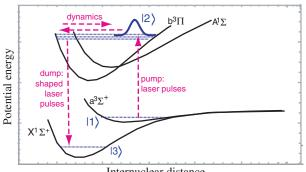


FIG. 1 (color online). Sequences of femtosecond pulses in piecewise STIRAP (a) and piecewise CRP (b) between states $|1\rangle = 3S$, $|2\rangle = 4P$, and $|3\rangle = 5S$ of Na [19]. Dashed blue: pump field envelope; solid red: dump field envelope; gray: the carrier phase in piecewise CRP with $\alpha_P = \alpha_D = 0.2$.

driving fields. Further, high fidelity of the revivals turns out to be unnecessary, as we demonstrate later with unshaped pulses.

Below we study this general idea simulating creation of deeply bound $X^1\Sigma^+$ KRb molecules from a $a^3\Sigma^+$ state. The molecular potentials used in the simulations are shown schematically in Fig. 2. Eigenenergies and transition strengths are calculated using the algorithm FDEXTR [14] with the data input from Refs. [15,16]. The excited electronic state is modeled as the LS-coupled $A^1\Sigma$ and $b^3\Pi$ potentials. Although the model is too simple to precisely describe molecular dynamics on submicrosecond time scales, it retains the main complexity of the problem due to the coupled singlet-triplet evolution. We choose $|1\rangle$ to be the vibrational state v = 5 (E = -157 cm⁻¹) of the $a^3\Sigma^+$ potential (Fig. 2). To trace the fidelity of the method, we also consider the amplitudes of vibrational states around the input state (v = 0, 1, ..., 12 of the $a^3\Sigma^+$ potential). The wave packet $|2\rangle$ is composed of up to 20 vibrational states of the LS-coupled $A^1\Sigma - b^3\Pi$ potentials with the energies $E = 11000-11400 \text{ cm}^{-1}$. State $|3\rangle$ is v = 22 $(E = -2490 \text{ cm}^{-1})$ of the ground $X^1 \Sigma^+$ potential; the neighboring $X^1\Sigma^+$ states v = 16, ..., 28 are included in the simulations as well.

The system, initially in state $|1\rangle$, is driven by a series of mutually coherent pump and dump femtosecond pulses. A single pump pulse [110 fs FWHM in intensity, $\sin^2 \alpha t$ shaped, as shown in Fig. 3(a)], excites an $A^1 \Sigma$ – $b^3\Pi$ wave packet, which oscillates on the coupled $A^1\Sigma$ – $b^3\Pi$ potential surfaces with the singlet and triplet vibrational periods of the order of 800-900 fs. After several vibrations the dynamics become irregular. However, at certain times, which correspond to two-surface revivals, the wave packet rephases with a fidelity reaching ~ 0.9 . In our simulations, high-fidelity revivals were observed, roughly, every 80 ps; the particular revival time is sensitive to the spectroscopic data used as input. Following its excitation, the wave packet can be dumped into the single vibrational level $|3\rangle$. The shape of the femtosecond dump pulse is found by requiring that the wave packet before dumping overlaps well with the wave packet that would have been excited by the time-reversed dump, in a manner



Internuclear distance

FIG. 2 (color online). KRb potentials, basis states, and PAP arrangements discussed in the text.

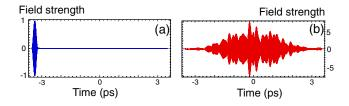


FIG. 3 (color online). Time-dependent field of the pump (a), and dump (b) pulses. The field in each pulse is normalized relative to the maximum of the pump field.

similar to the prescription of Ref. [7]. The thus-found dump field is shown in Fig. 3(b).

The simulation results for both piecewise STIRAP and piecewise CRP are presented in Fig. 4. For STIRAP, shown in Figs. 4(a) and 4(b), the field consists of 200 pairs of pump and dump pulses, all shaped as in Fig. 3. The train envelopes vary linearly on the pulse number [Fig. 4(a)]. The interpair separation is 1310.59 ps, which is close to a revival time of the wave packet $|2\rangle$. The carrier frequencies are chosen to match the Raman condition $\omega_{Raman} = \omega_P - \omega_D$. The carrier optical phase is kept constant throughout each pulse train by choosing the carrier frequency to coincide with a comb tooth [6]:

$$\omega_{P,D} = 2\pi (N_{P,D} f_{rep} + f_{0P,D}), \qquad (2)$$

where f_{rep} is the common repetition rate and $f_{0P,D}$ is the carrier-envelope offset frequency in the pump (dump) train. The process is interferometrically sensitive to the interpulse delay (f_{rep}) and requires phase locking of the

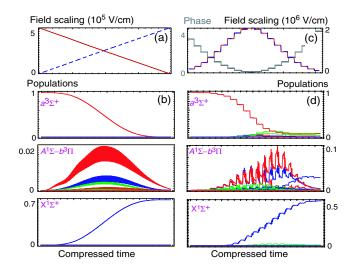


FIG. 4 (color online). Dynamics of the STIRAP-like (a),(b) and CRP-like (c),(d) PAP in KRb. (a),(c) Envelopes of the pump (dashed blue) and dump (solid red) pulses, and the carrier phase in piecewise CRP [gray in (c)]. Each point shows the factor by which the field shown in Fig. 3 is scaled. The carrier phase $\phi^{(0)}$ in the piecewise CRP, same for the pump and dump, is shown by the gray staircase in (c). (b),(d) Population dynamics of all the levels in the system. Time is given at the "compressed" set of points: output is shown only for the times when the field is on.

pump and dump combs; however, phase stabilization of frequency combs is now a standard technique [5].

If the spontaneous decay of the $A^1\Sigma - b^3\Pi$ states is neglected, the calculation predicts transferring 92% of population from $|1\rangle$ into $|3\rangle$. Introducing a 15-ns $A^1\Sigma - b^3\Pi$ decay time reduces the transfer efficiency to 75%. The maximum combined transient population of all the $A^1\Sigma - b^3\Pi$ levels reaches ~0.04. The transfer efficiency is found to be rather insensitive to the field strength profiles in the pulse trains, and varies within about 15% if the number of pulses is varied between 35 and 300.

Figures 4(c) and 4(d) show an example of CRP-like PAP. The field consists of 20 pairs of pump and dump pulses. The pump and dump pulse train envelopes are Gaussian [Fig. 4(c)]. The interpair separation is 1309.93 ps. The central carrier phase in each field evolves with the pulse number according to Eq. (1), with $\alpha_P = \alpha_D = 0.09$. The calculation with decaying $A^{1}\Sigma - b^{3}\Pi$ levels predicts transferring 60% of the initial population into the target state; neglecting the decay raises this number to 65%. Approximately 2% of the population ends up distributed among eigenstates other than $|3\rangle$ of the target $X^1\Sigma^+$ manifold; 22% of the initial population is transferred to neighboring states of $|1\rangle$ in the $a^{3}\Sigma^{+}$ manifold at the end of the process. Unlike in the simple 3-level case, CRP-like transfer in the molecule is found to be significantly more sensitive than the STIRAP-like transfer to the number of pulses and the intensity profiles of the pump and dump pulse trains. We note that the required train envelope modulations (either in amplitude or phase) can be readily generated experimentally by present modulators for standard 1-10 ns repetition-period pulse sources.

The dependence of the transfer efficiency on ΔT in both STIRAP-like and CRP-like PAP is irregular due to the complex dynamics of the $A^1\Sigma - b^3\Pi$ wave packet. Viewed from the spectral perspective, each of the $A^1\Sigma - b^3\Pi$ eigenstates can serve as an intermediate level for a separate AP pathway. Reminiscent of the conventional coherent control via a wave packet [9,17], the AP pathways interfere to provide the population transfer into the target state. Thus the frequency comb source drives a coherently controlled AP process [5,8] via the set of intermediate levels. Matching the repetition time and carrier phase to the wave packet revival time and phase ensures that all the possible AP pathways participate; spectral shaping of the pump and dump pulses sets constructive interference among the pathways.

Tailoring the optimal pulses requires detailed knowledge of the excited state structure, which is not always available. But what happens if the pulses are not shaped at all? Figure 5(a) investigates the total efficiency of the STIRAP-like transfer under *both* pump and dump trains consisting of $50 \sin^2 \alpha t$ -shaped pulses, with respect to the interpair delay $\Delta T = 1/f_{rep}$ and intrapair delay δT between the pump and dump pulses. Raman resonance is maintained throughout the f_{rep} scan by varying the

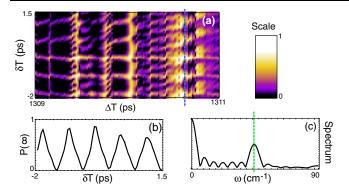


FIG. 5 (color online). (a) Efficiency of the STIRAP-like PAP with unshaped laser pulses in dependence on the interpair delay ΔT and the intrapair delay δT . Positive δT indicates that the pump comes after the dump; i.e., the population remains in the excited wave packet until the next dump comes (suffering more spontaneous emission losses). (b) Section of the density plot (a) taken at $\Delta T = 1310.62$ ps [blue dotted line in (a)]. (c) Fourier transform of (b). The green dotted line marks the beat frequency between $E_2^{(1)}$ and $E_2^{(2)}$.

carrier-envelope frequency difference according to $f_{0P} - f_{0D} = (\omega_{\text{Raman}}/2\pi) - Nf_{\text{rep}}$. The plot shows a remarkable landscape of vertical and horizontal features, where some peaks reach 80% transfer efficiency. Note that no population is transferred to any of the $a^3\Sigma^+$ or $X^1\Sigma^+$ states, except $|1\rangle$ and $|3\rangle$, or to any of the intermediate states. In the spectral domain, either a vibrational eigenstate guides one of the interfering AP pathways, or it is simply missed by the narrow spectral selectivity of the frequency combs. In the time domain, destructive Ramsey-type interference prevents transitions to undesired levels.

To elucidate some of the structure observed in Fig. 5, consider δT expressed in frequency as a linear spectral phase of the dump comb with respect to the pump comb. Accordingly, the phase of a specific Raman path at detuning Ω_i from the carrier frequency is $\varphi(\Omega_i) = -\Omega_i \delta T +$ $\phi_d(\Omega_i)$, where $\phi_d(\Omega_i)$ is the phase acquired during the fast pump and dump transitions due to the relative phase of the dipoles associated with this path. The vertical lines in the image correspond therefore to a ΔT value where one or several teeth are in one-photon resonance with Raman paths. Changing δT at this ΔT reveals interference between these paths. A Fourier transform with respect to δT reveals the spacing between the intermediate levels, as shown in Figs. 5(b) and 5(c), where mostly two Raman paths, via $E_2^{(1)} = 11145 \text{ cm}^{-1}$ and $E_2^{(2)} = 11190 \text{ cm}^{-1}$, contribute, and the Fourier transform of the transfer efficiency peaks at the beat frequency between $E_2^{(1)}$ and $E_2^{(2)}$. Horizontal lines, on the other hand, occur when δT hits a special value, where for many participating Raman transitions $\varphi_d(\Omega_i) \approx \Omega_i \delta T + \varphi_0$; i.e., δT is matched to the vibrational dynamics. In this case the transfer peaks even if there is no coherent accumulation in the intermediate levels, as was observed already in [7]. Since the match to

the dynamics is only approximate, the lines are not perfectly horizontal. In the best case scenario every dump pulse transfers into $|3\rangle$ exactly all the population excited to $|2\rangle$ from $|1\rangle$ by the preceding pump [7].

With some preliminary knowledge of the initial and target state's energies, the range of frequencies and the field strengths needed (but not of the exact values of intermediate energies and transition dipoles), one can take trains of unshaped pump and dump pulses, and scan ΔT and δT to find efficient PAP transfers. In an analogy with 2D Fourier spectroscopy [18], a theoretical analysis of the 2D scan of the transfer efficiency may be able to provide the full spectroscopic information. Further, one can experimentally optimize the pulse shapes in order to maximize the transfer fidelity.

We thank V. Milner, I. Thanopulos, C. Koch, and S. Kotochigova for discussions and consultations. The work at JILA was supported by NIST and NSF.

- T. Köhler, K. Góral, and P.S. Julienne, Rev. Mod. Phys. 78, 1311 (2006), and references therein.
- [2] J.J. Zirbel et al., Phys. Rev. Lett. 100, 143201 (2008).
- [3] J. Doyle *et al.*, Eur. Phys. J. D **31**, 149 (2004), and references therein; A. Micheli, G. K. Brennen, and P. Zoller, Nature Phys. **2**, 341 (2006).
- [4] A. M. Weiner *et al.*, Science 247, 1317 (1990); L. Dhar, J. A. Rojers, and K. A. Nelson, Chem. Rev. 94, 157 (1994).
- [5] M. C. Stowe *et al.*, Adv. At. Mol. Opt. Phys. **55**, 1 (2008);
 M. C. Stowe, A. Pe'er, and J. Ye, Phys. Rev. Lett. **100**, 203001 (2008);
 R. K. Shelton *et al.*, Science **293**, 1286 (2001).
- [6] E.A. Shapiro et al., Phys. Rev. Lett. 99, 033002 (2007).
- [7] A. Pe'er et al., Phys. Rev. Lett. 98, 113004 (2007).
- [8] P. Kral, I. Thanopulos, and M. Shapiro, Rev. Mod. Phys. 79, 53 (2007).
- [9] M. Shapiro and P. Brumer, *Principles of the Quantum Control of Molecular Processes* (Wiley & Sons, New York, 2003).
- [10] S.A. Rice and M. Zhao, Optical Control of Molecular Dynamics (John Wiley & Sons, New York, 2000).
- [11] J. Oreg, F. T. Hioe, and J. H. Eberly, Phys. Rev. A 29, 690 (1984).
- [12] U. Gaubatz *et al.*, J. Chem. Phys. **92**, 5363 (1990); N. V. Vitanov *et al.*, Adv. At. Mol. Opt. Phys. **46**, 55 (2001), and references therein.
- [13] S. Zhdanovich et al., Phys. Rev. Lett. 100, 103004 (2008).
- [14] A.G. Abraskevich and D.G. Abraskevich, Comput. Phys. Commun. 82, 193 (1994); 82, 209 (1994).
- [15] S. Rousseau, A. R. Allouche, and M. Aubert-Frecon, J. Mol. Spectrosc. 203, 235 (2000).
- [16] S. Kotochigova, E. Tiesinga, and P. S. Julienne, Eur. Phys. J. D **31**, 189 (2004); S. Kotochigova, P. S. Julienne, and E. Tiesinga, Phys. Rev. A **68**, 022501 (2003).
- [17] A. Stolow, Phil. Trans. R. Soc. A **356**, 345 (1998).
- [18] D. M. Jonas, Annu. Rev. Phys. Chem. 54, 425 (2003).
- [19] From NIST Atomic Spectra Database, (http://physics.nist. gov/PhysRefData/ASD/), we use $\mu_{12} = 2.5$ a.u., and $\mu_{23} = 3$ a.u.